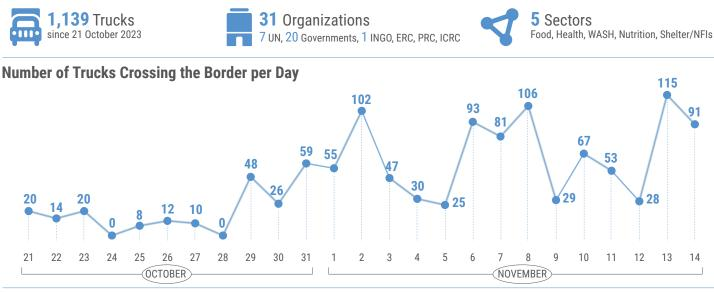


As of 15 November 2023

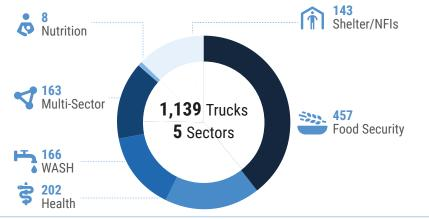
Situation Overview

Between the start of the crisis on **7 October** and **20 October**, approximately **2,100 commercial trucks** should have reached Gaza through the Rafah border crossing alone, but none did. Since the re-opening of Rafah border crossing for humanitarian cargo on 21 October, the daily average number of confirmed trucks that crossed through Rafah is less than **30 per cent** of the normal daily average for Rafah alone and less than **10 per cent** of the normal daily average for all crossing points.

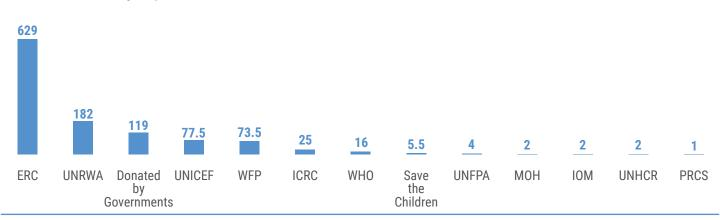




Number of Trucks by Sector



Number of Trucks by Organization



The names shown and the designations used in this document do not imply official endorsement or acceptance by the United Nations.

All data presented in this document has been compiled as of the mentioned date and is subject to constant change. Creation date: 15 Nov 2023 Sources: ERC, UNRWA, Logistics Cluster (https://www.logcluster.org) Feedback: ocharlocairo@un.org www.unocha.org www.reliefweb.int